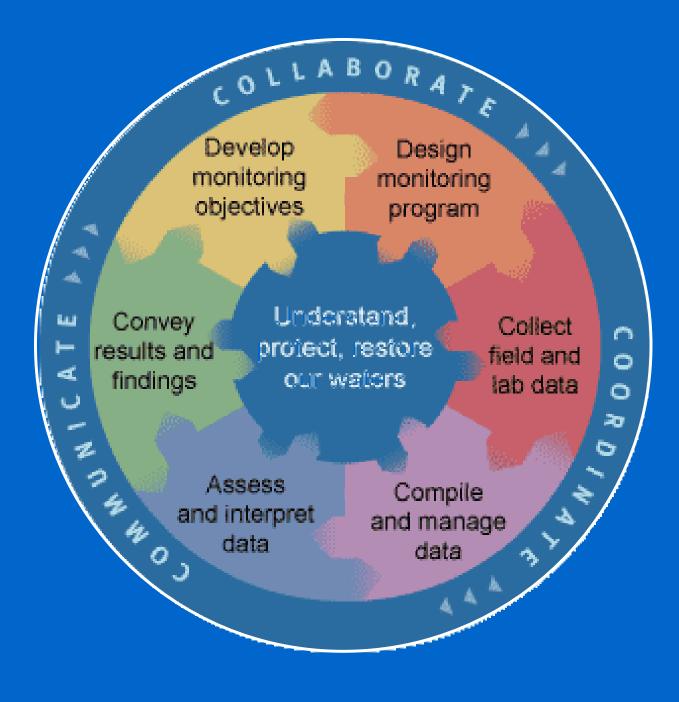
Environmental Monitoring Program Design

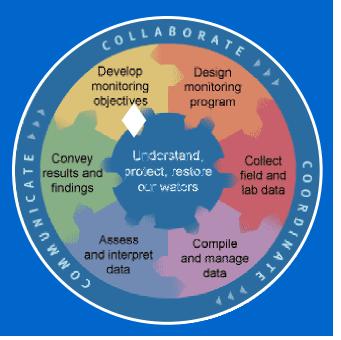
Karen Larsen Environmental Scientist Region 5, Sacramento larsenk@rb5s.swrcb.ca.gov





Develop Monitoring Objectives

- Problem description
 Watershed description
 Summary of existing information
- Summary of ongoing monitoring



Monitoring Objectives -Examples

- Characterize waters Identify changes
- Identify specific water quality problems
- Gather information to design pollution prevention or remediation programs
- Determine whether program goals are being met



Monitoring Objectives -Questions

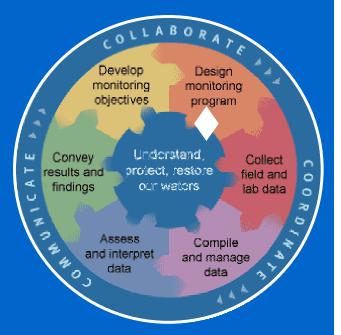
- Did the project reduce nutrient loads to the downstream river?
- Did the project reduce streambed sedimentation?
- What are the baseline water quality conditions in the watershed?

Potential Data Uses & Users

Citizens	Program support, stewardship building
Legislators	Policy development, progress evaluation
Regulators	Evaluate compliance, program efficacy, assessment
Resource Mgrs	Policy development, progress evaluation
Local Government	Planning, program implementation
Environmental Groups	Evaluate programs & policies, ID issues
Scientists	Improve understanding

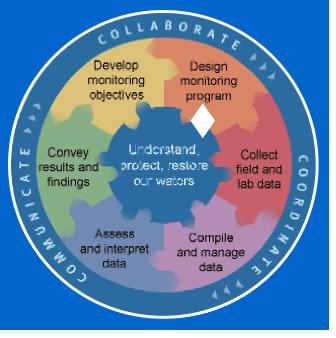
Design Monitoring Program

- Where will monitoring occur?
- What parameters or conditions will be measured?
- How will the parameters be measured?
- When will the monitoring occur?
- How will samples be collected?



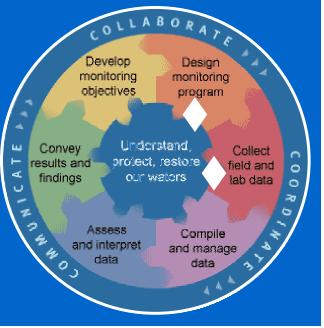
Site Selection

Census
Probabilistic site selection
Targeted site selection

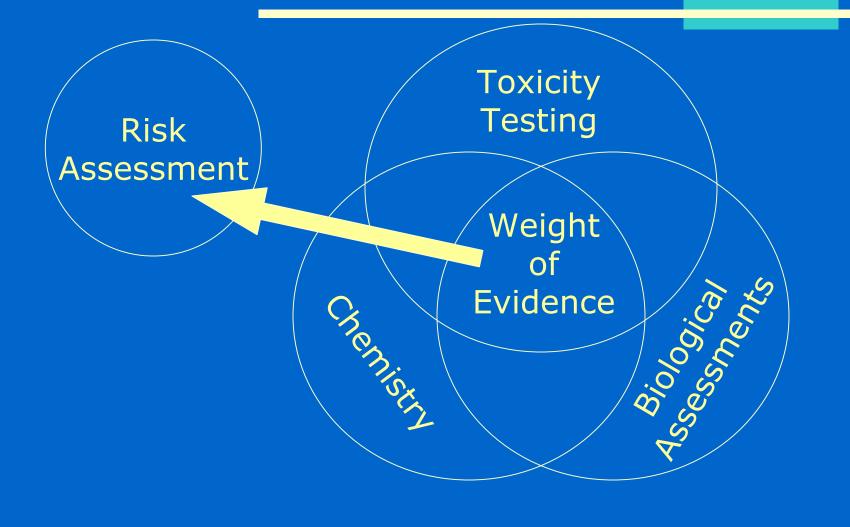


Indicators

"...A measurable feature that provides managerially and scientifically useful evidence of environmental and ecosystem quality or reliable evidence of trends in quality."

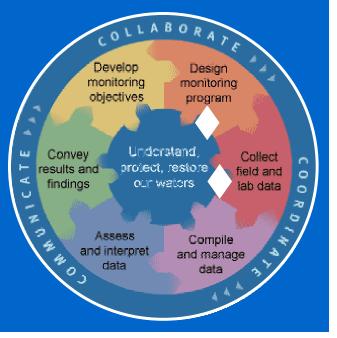


Approaches to Water Quality Assessment



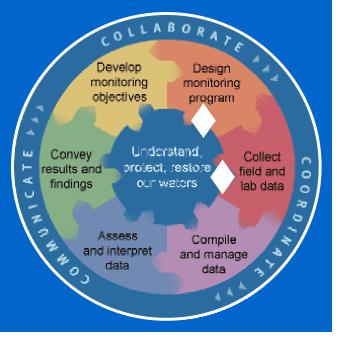
Indicator Selection

- Scientific validity
- Practicality
- Programmatic considerations



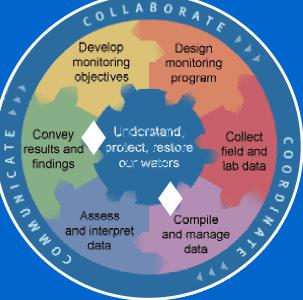
Quality Assurance

- Quality assurance/Quality control (QA/QC)
 Quality assurance project plan (QAPP)
 - Methods
 - **Data Quality Objectives**
 - Performance Audits
 - Corrective Action
 - Data Validation



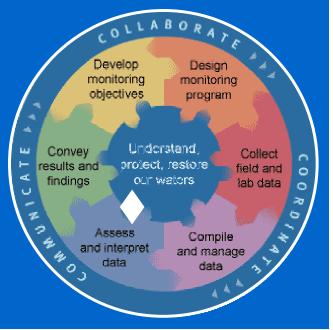
Data Management & Reporting

Who will use the monitoring data?
How will the data be used?
How will the data be managed?
How will the data be summarized/analyzed?
How and to whom will the data be reported?



Data Assessment & Interpretation

• Are the data credible? • QA evaluation Technical Review • What do the results mean? • Were the questions answered? Does the program need adjustment? • Am I done?



Attributes of a Well Designed Monitoring Program

- Up-front stakeholder
 "buy-in"
- Clear objectives
- Scientifically sound design
- Uses available information
- Comparable methods

- Indicates environmental condition
- Timely data evaluation
- Regular program evaluation & refinement
- Regular reporting

Reality Check

Monitoring:

Takes time
Is expensive
Can be controversial

Resources exist!

Websites
Resource and Regulatory Agencies

Questions?

Karen Larsen Sacramento River Watershed Unit Central Valley Regional Water Quality Control Board 916-464-4646 larsenk@rb5s.swrcb.ca.gov

www.swrcb.ca.gov/rwqcb5

- www.swrcb.ca.gov
- www.epa.gov

www.usgs.gov