Perspectives on Assessing System Vulnerability

Jeff Hughes
Environmental Finance Center
School of Government
University of North Carolina
(919) 843-4956
jhughes@sog.unc.edu
www.efc.unc.edu



ÎUNC

SCHOOL OF GOVERNMENT

Environmental Finance Center



How you pay for it matters

Supporting the fair, effective, and financially sustainable delivery of environmental programs through:

- Applied Research
 - Fees and finance
 - Regulatory and governance approaches
- Teaching and Outreach
 - Small to Very Large Systems...
- Program Design/Evaluation
 - Dashboard
 - Implementation advising
 - Capital planning tools

Two-Prong Capacity Approach

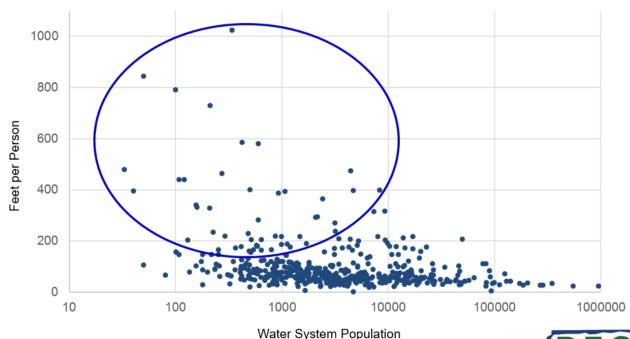
- Tools that help utilities be better service providers and more financially sustainable
- Research to assist funding programs develop/promote programs
 - Needs assessments
 - Debt affordability and market studies
 - Data driven affordability criteria
 - Showing financial benefits of subsidized loans

Five Indicators to Consider

- 1. Asset value (depreciated or replacement) per customer/account (alternative miles of pipe per account)
- 2. Population growth/decline 3 to 10 year trends if possible (alternative average resident age trends)
- 3. Percent of revenue from top 5 customers and assessment of customer vulnerability
- Access to management leadership (percent access to full time qualified manager)
- 5. Current household expenditures for service (can be adjusted/recalculated in several ways to adapt to local conditions)

Beyond Indicator Selection

- Multiple indicators improve picture
- Multiple years improve picture
- There are always exceptional circumstances.....
- Start with scatter plots
- Approach scores and combined indexes with healthy skepticism
- Approach data with healthy skepticism

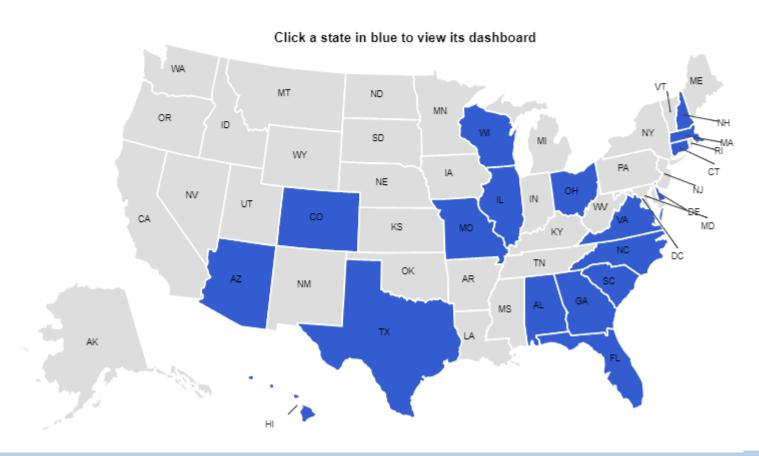






https://efc.sog.unc.edu/utility-financialsustainability-and-rates-dashboards

Access the Dashboards





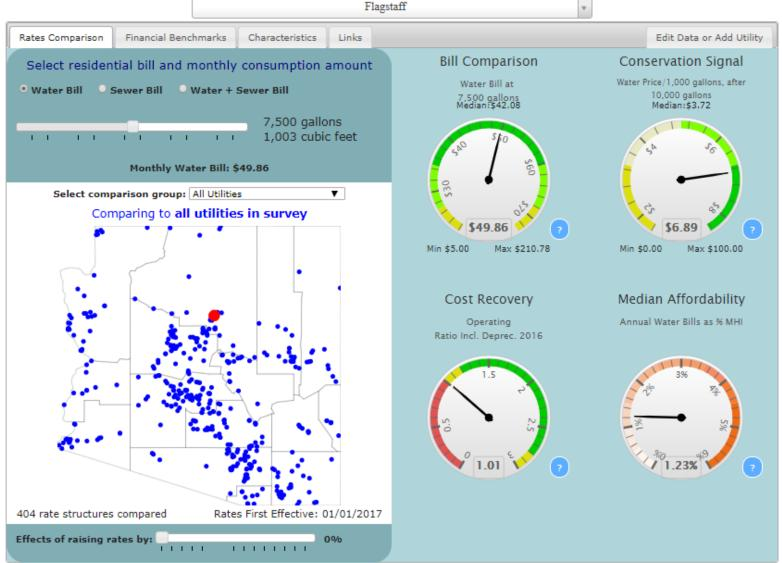
Finance Center

AZ Water and Wastewater Rates Dashboard

Rates as of July 2017

Last updated: August 28, 2018





Example of Failure.....



Tale 7. Folker CPA

STATE AND LOCAL GOVERNMENT FINANCE DIVISION AND THE LOCAL GOVERNMENT COMMISSION

GREGORY C. GASKINS

June 5, 2018

EXHIBIT A

The Honorable Mayor Board of Aldermen

Dear Mayor and Town Aldermen,

We have been working with the Town and the for several years to help identify and correct the financial deficiencies in the Town's operations with future success. The Town's reserves have been depleted to the point that, based on our projections, the Town will <u>run out of cash</u> in October, 2018, if it maintains its current course. The cash could be depicted sooner than that if funds are needed for an unexpected but necessary expenditure, such as a repair at the water or sewer treatment plants.

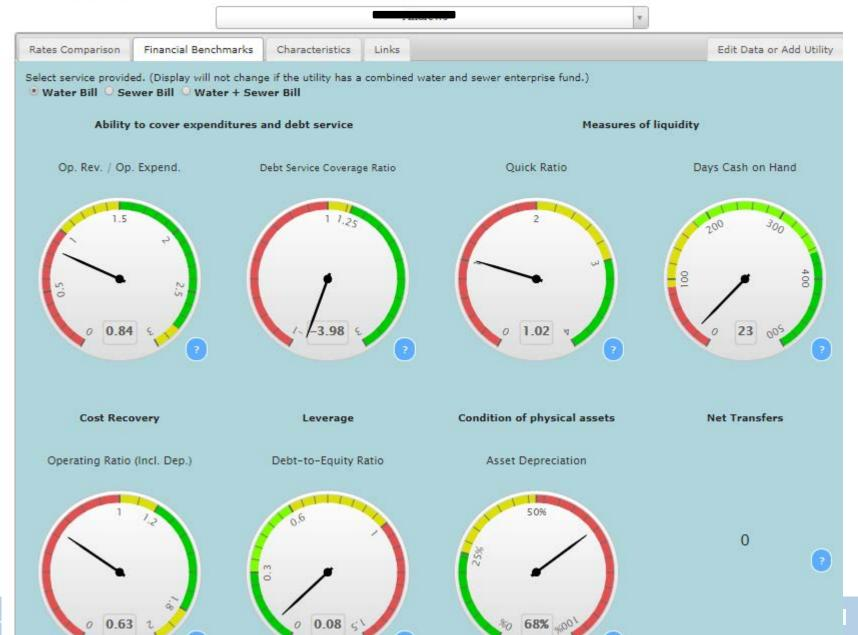
While it is tempting to look backwards to see who or what is to blame for this predicament, that is not a very effective use of your time other than to make sure you don't repeat the same mistakes going forward. You, as the elected leaders of the Town, have the chance with the 2018-2019 budget, to begin to correct the course for

SCHOOL OF GOVERNMENT Environmental **Finance Center**

NC Water and Wastewater Rates Dashboard Rates as of January 1, 2018

Last updated: August 28, 2018



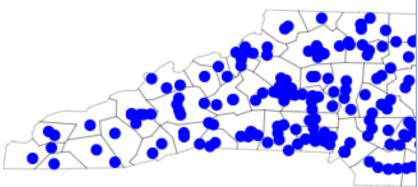






Select comparison group:

Comparing to all



All Utilities

All Utilities

Similar Number Of Accounts Similar Revenue Generation My Council Of Government My Watershed Same Water Source Type Using Same Rate Structure Similar Customer Income Same Economic Tier Counties Same Ownership Type Within 25 miles distance Within 50 miles distance Within 100 miles distance





