



Consolidation Project

May 10, 2019

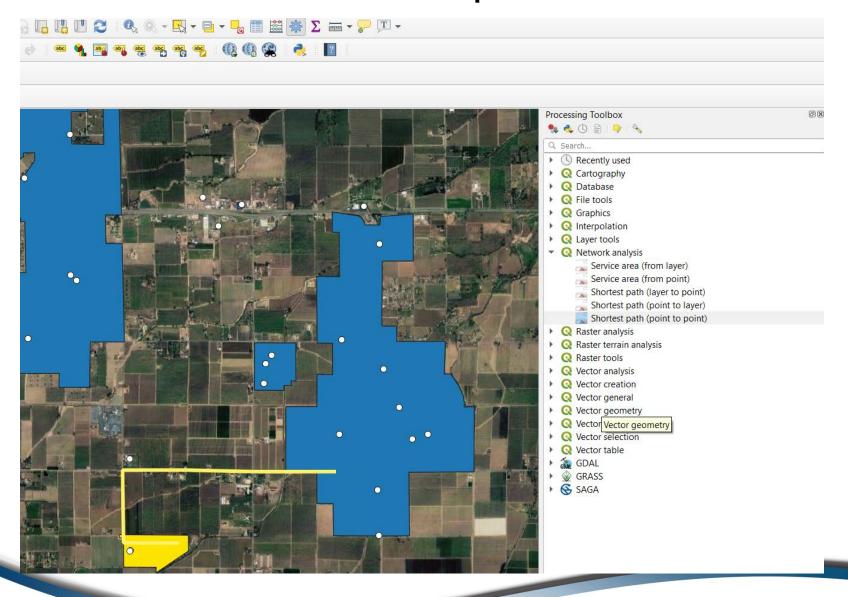
Consolidation

- Primary Audience: Legislature
- Objective: Rapidly examine feasibility to discern order of magnitude costs to physically consolidate of out of compliance systems with in compliance systems

• Approach:

- 1. Categorize systems
 - 1. In/out of compliance
 - 2. System size: Population and connections
- 2. Use GIS utility boundary and area roadway layers to discern physical consolidation feasibility
- 3. Assign costs based upon size and distance categories

Example







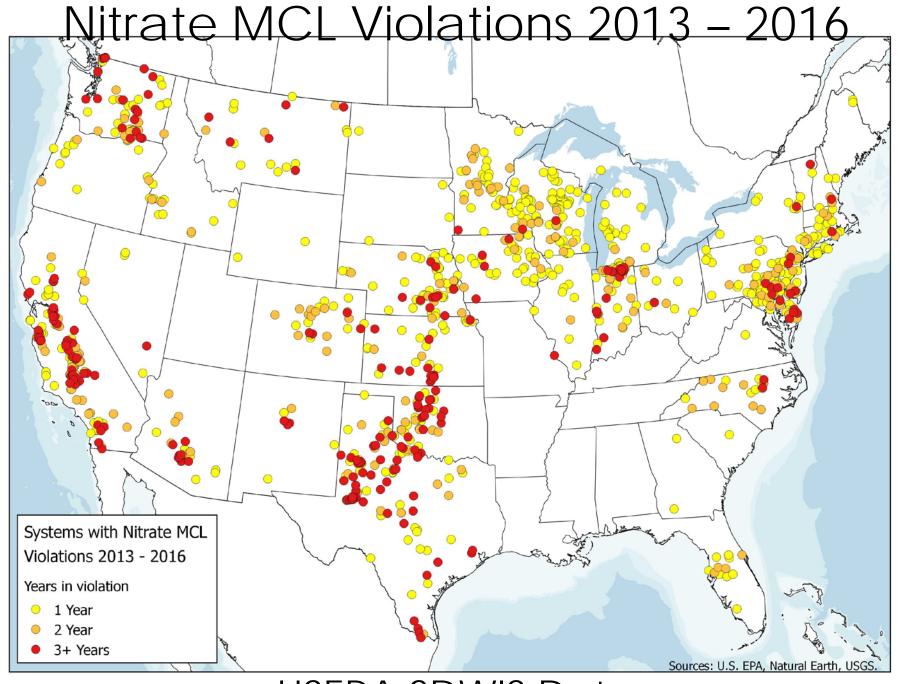
Proposition 50 Funded Nitrate Treatment Project

Tarrah Henrie
Corona Environmental Consulting
Dr. Jeannie Darby
University of California, Davis

May 10, 2019

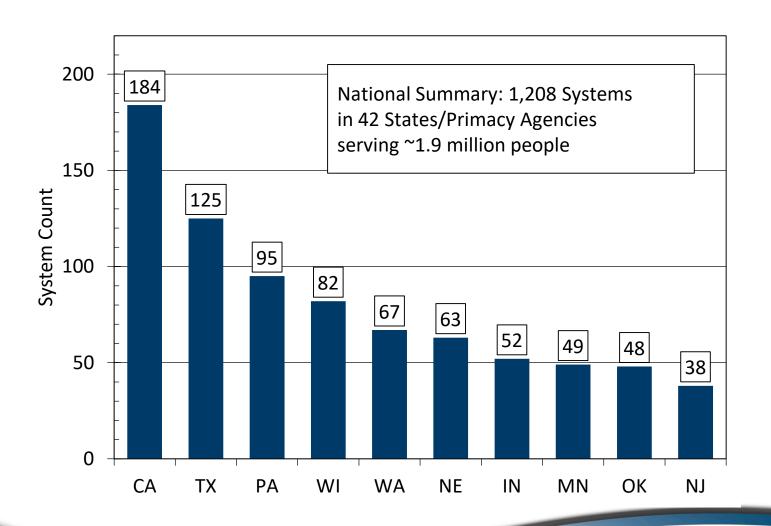
Problem Statement

- Nitrate is a persistent non-compliance issue
- Ongoing operations and maintenance is expensive
- Could managerial consolidation make nitrate treatment more feasible and/or cost effective?



USEPA SDWIS Data

Nitrate MCL Violations 2013 – 2016 USEPA SDWIS Data



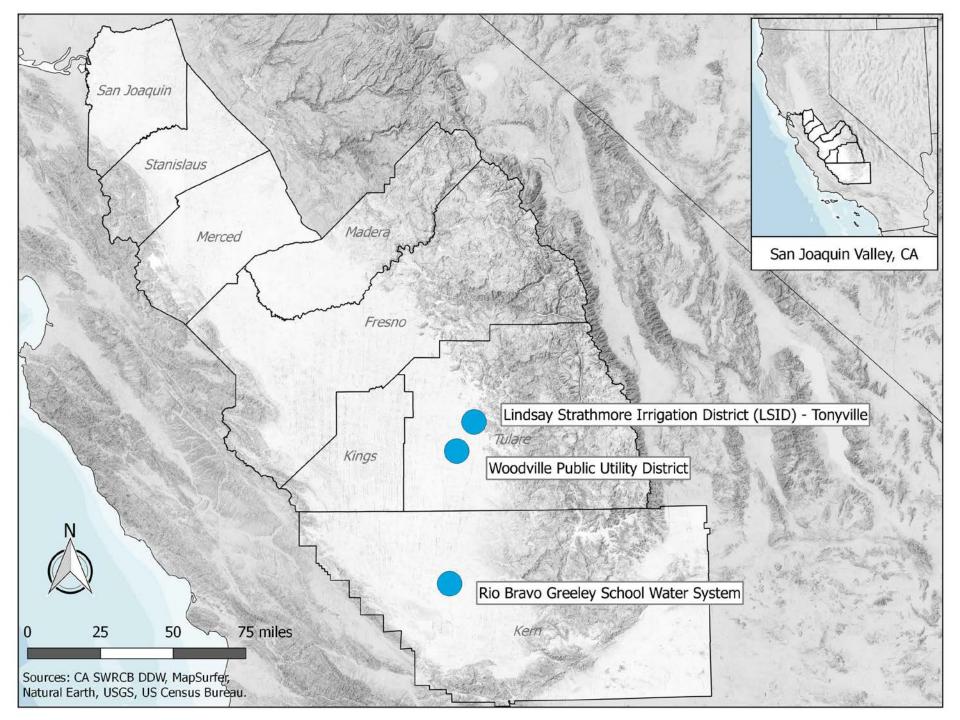
Nitrate Treatment

Non-Treatment Options Well Abandonment Wellhead Protection and Alternative Sources and Blending Source Modification Land Use Management **Treatment Options** Hybrid Systems Nitrate Removal Nitrate Reduction Biological Chemical Ion Exchange Reverse Osmosis Electrodialysis Denitrification Denitrification Conventional, ZVI Fixed Bed Specialized Resin, Process & **EDR** SMI Fluidized Bed Counter Current. Membrane SED Other Media MBR/MBfR Multiple Vessel Improvement and Configuration, Modification

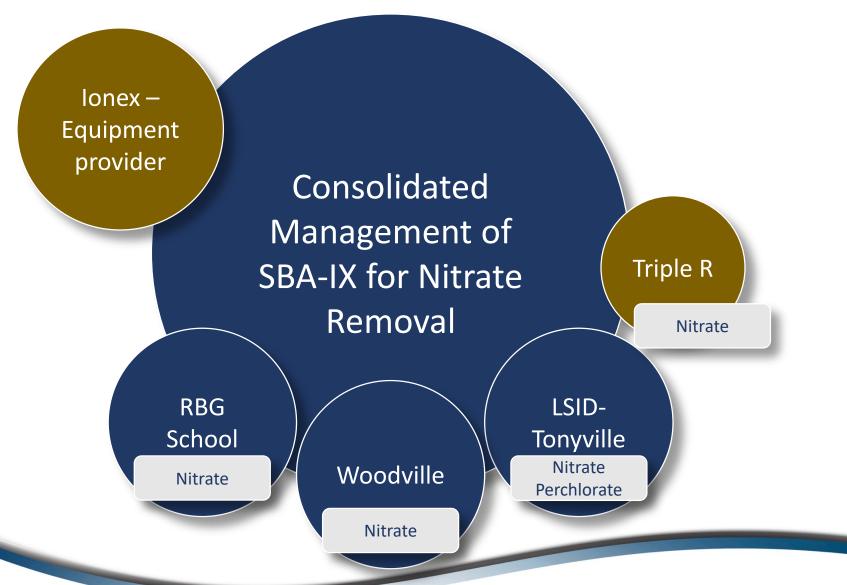
WBA IX

Proposition 50 Project - Objectives

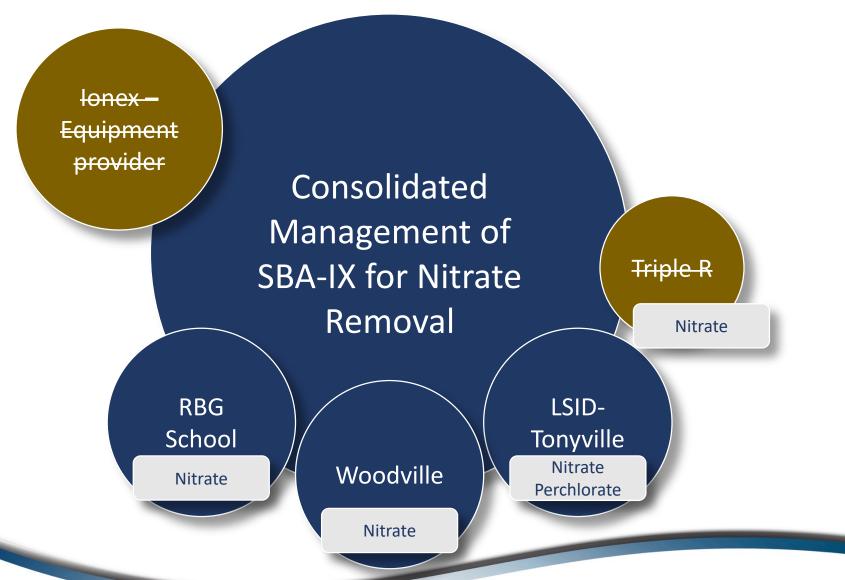
- \$5M in grant funds to install and operate strong base anion exchange (SBA-IX) systems over a three-year period
- Minimize O&M costs by sharing:
 - Operations
 - Brine disposal
 - Salt delivery

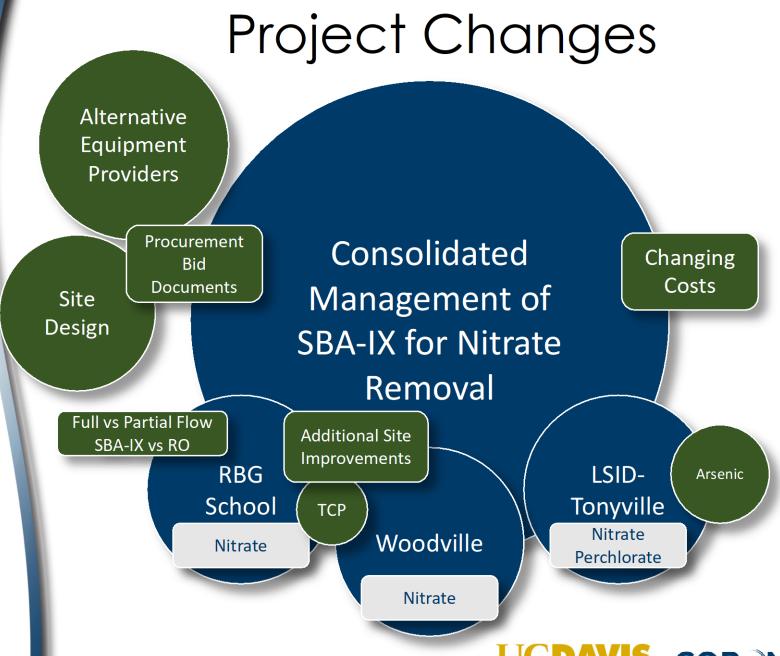


Initial Project



Initial Project





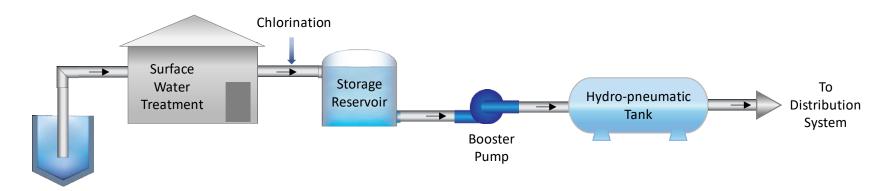


System Improvements LSID – Tonyville



System Improvements LSID - Tonyville

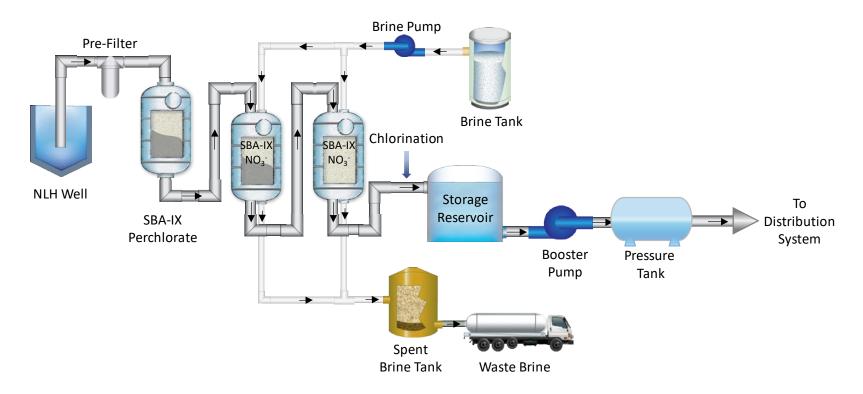
Current System Configuration



Friant Kern Canal

System Improvements LSID – Tonyville

Proposed System Configuration Option 1



System Improvements LSID-Tonyville

- Unique challenges
 - Existing surface water is of relatively high quality but groundwater treatment is still required
 - Largely due to periodic dry up of the Friant Kern Canal
 - Cost to treat is significantly more than that of surface water
 - Perchlorate and potentially arsenic in brine can limit disposal and comingling possibilities

Reminders and Lessons Learned

- Smaller ≠ simpler
- The needs are unique and therefore so is the right solution
- If details are not carefully considered the proposed solution may create long term water quality or operational challenges
- A balance is needed between treatment system sophistication and operational requirements
- There is a real need for continued improvement and innovation with nitrate treatment approaches

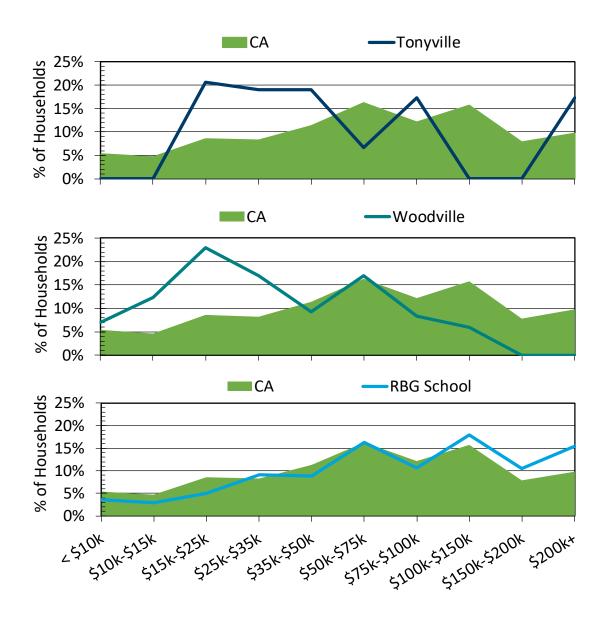
Affordability: What Does it Mean?

- Affordability is a subjective concept
 - It is normative; it involves judgment
 - There is no bright line; there is a continuum
- Affordability concerns large as well as small systems
- Affordability is a growing concern
 - Water bills already rising at pace > CPI
 - Real incomes of the poor are going down

System Basics

	Rio Bravo	Tonyville	Woodville	CA
County	KERN	TULARE	TULARE	-
Population Served	887	500	1673	-
Connections	16	50	467	-
Households	N/A	100	446	-
Census Data				
Census Data Basis	School district	Tonyville CDP	Woodville CDP	State
Census Data Basis Census CDP Population	School district 4,451	Tonyville CDP 684	Woodville CDP 1,770	State 38,982,847
		<u> </u>		
Census CDP Population	4,451	684	1,770	38,982,847
Census CDP Population # Housing Units	4,451 1,466	684 121	1,770 453	38,982,847 12,888,128

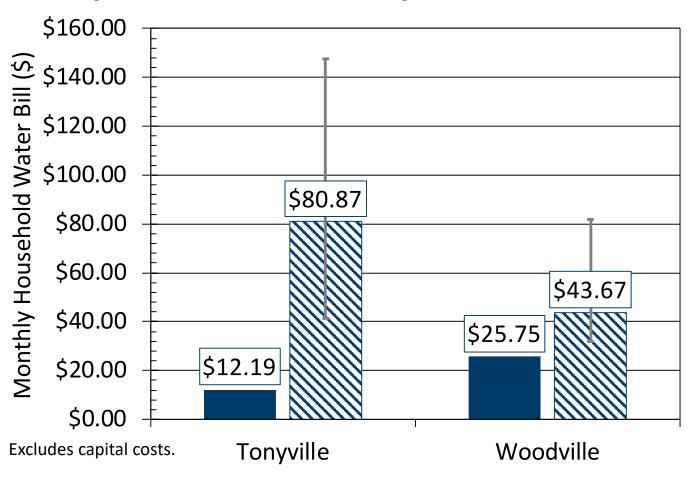
Income Distribution



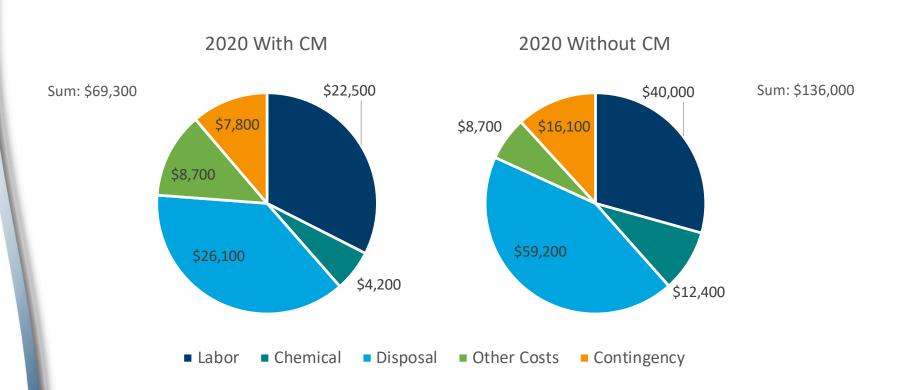
From the 2017 U.S. Census ACS 5 Yr (2013 – 2017)

Treatment Costs

■ Average current water bill N Average water bill with CM treatment

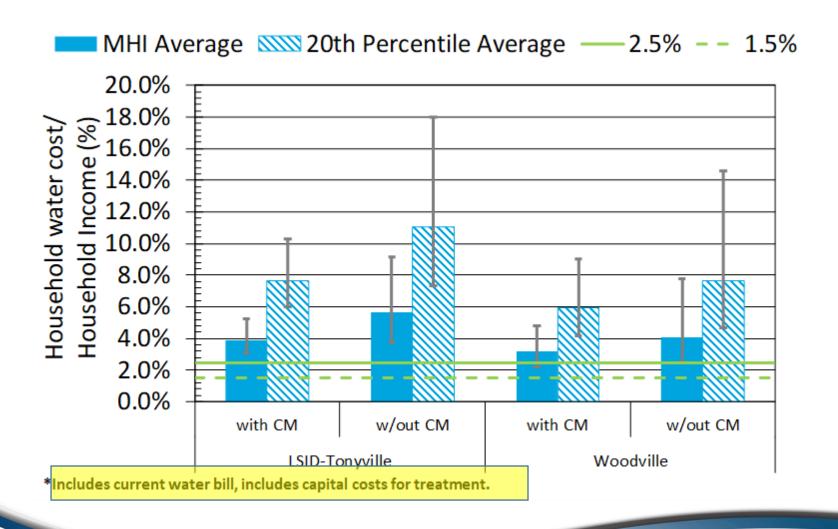


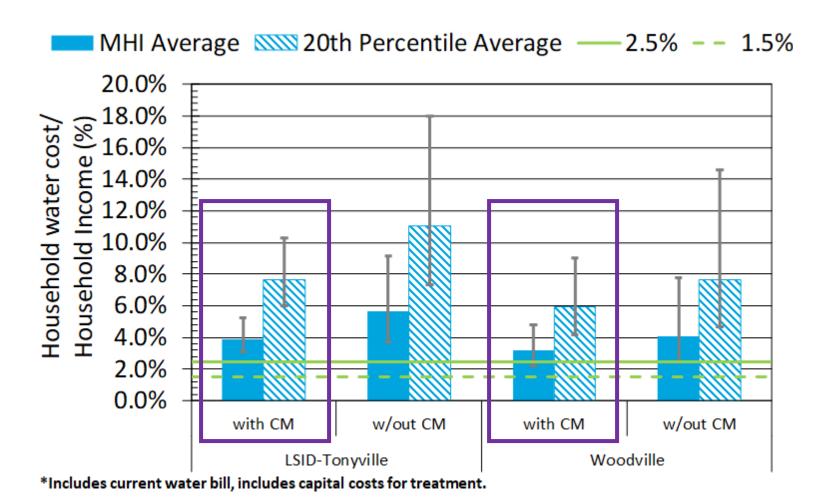
Estimated O&M Costs Tonyville

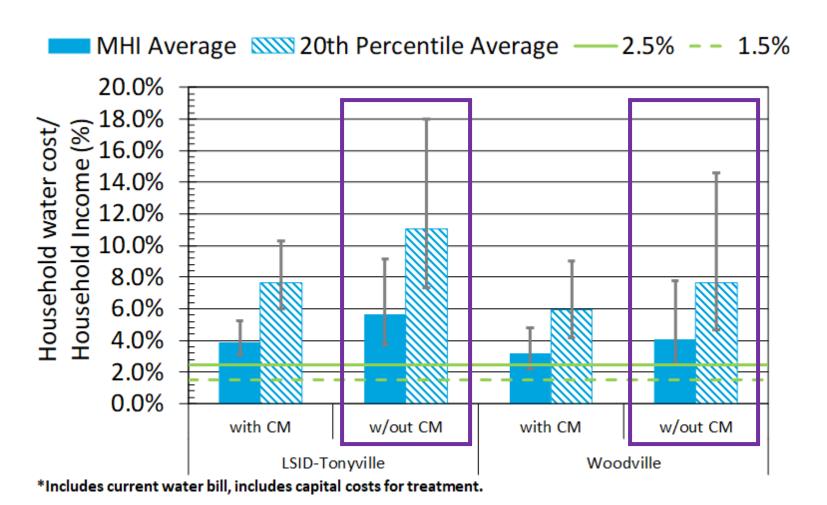


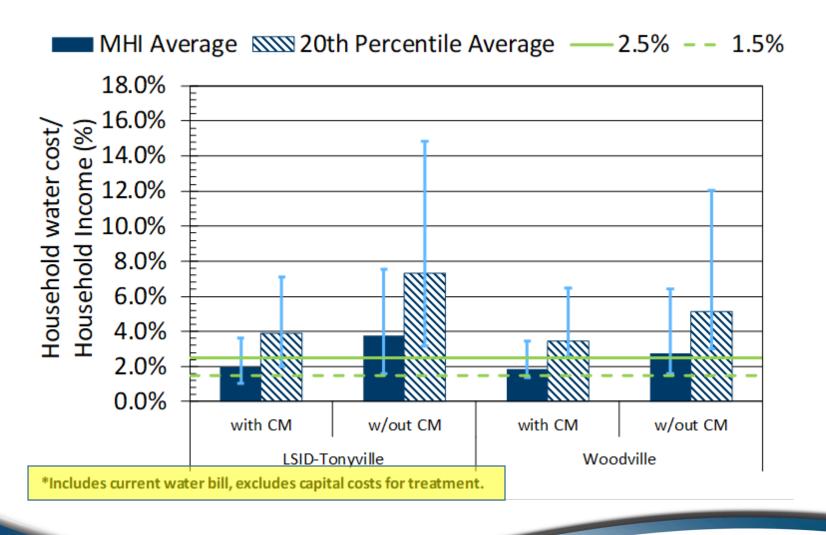
Affordability Metrics

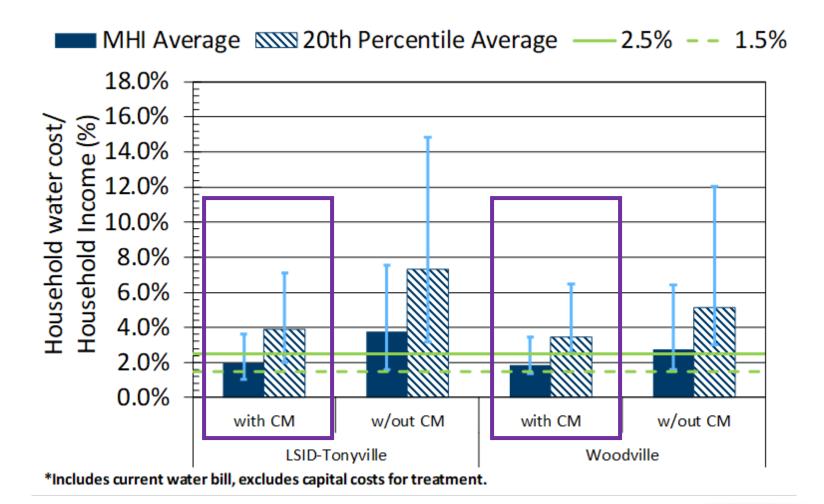
Threshold	Water Services	Organization
1.5% of MHI	Drinking Water	CA SWRCB (SWRCB 2016)
2.5% of MHI	Drinking Water	US EPA (US EPA 2002)
3% of MHI	Drinking Water	United Nations (UNDP 2014)
2% of MHI	Wastewater	US EPA (US EPA 1997)
4.5% of MHI	Drinking Water and Wastewater	US EPA (US EPA 2002) US EPA (US EPA 1997)
7% – 10% of LQI	Drinking Water and Wastewater	AWWA, NACWA, WEF (Draft Report 2019)

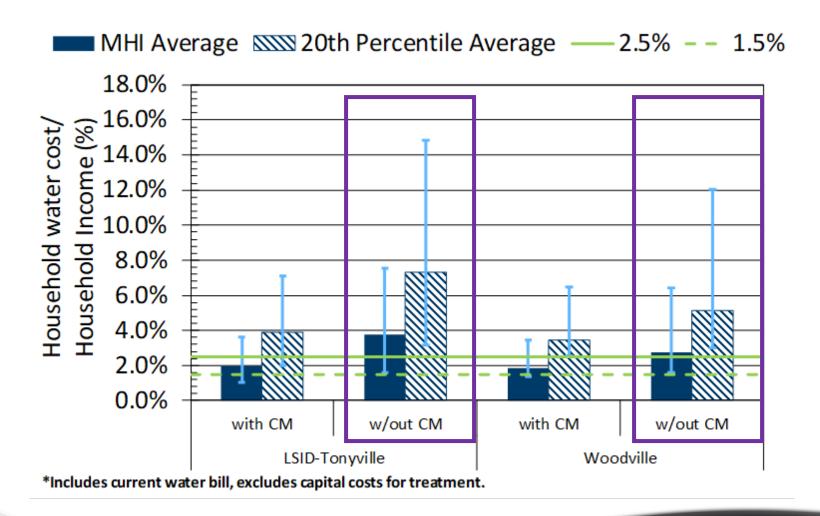


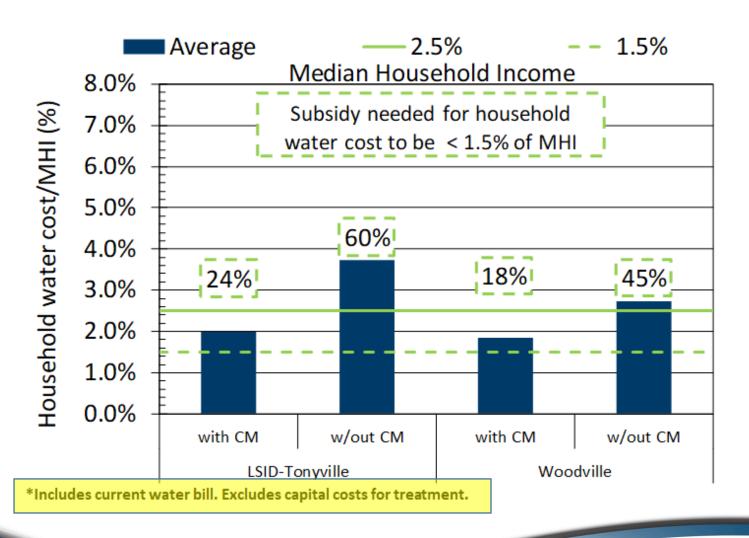


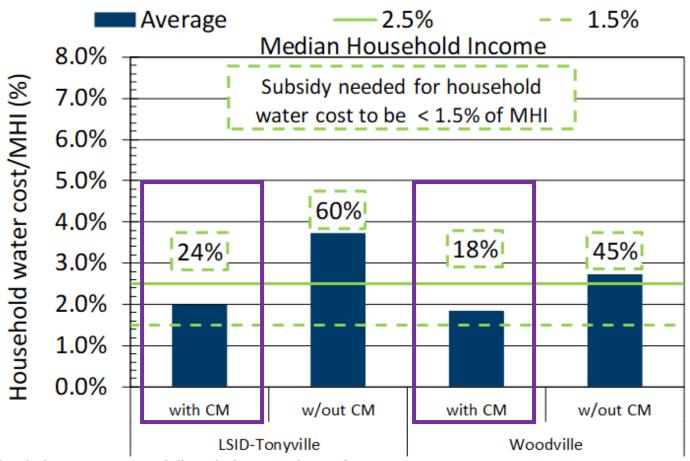




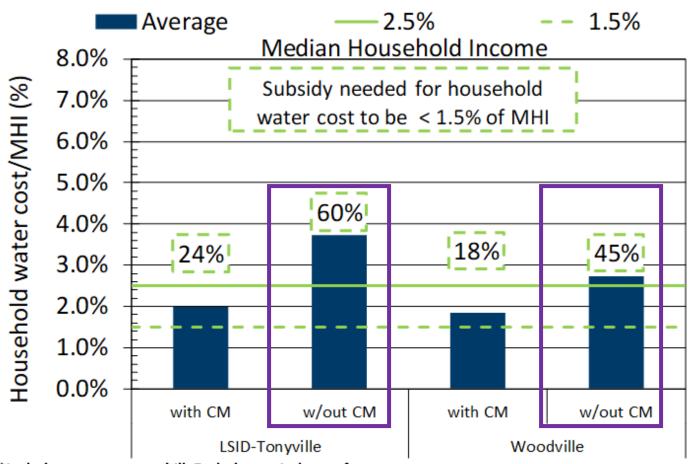








^{*}Includes current water bill. Excludes capital costs for treatment.



^{*}Includes current water bill. Excludes capital costs for treatment.

Summary

- The grant to pay for capital is critical to affordability
- Nitrate treatment market place needs further development
- Consolidated management is expected to lower O&M costs
- Even with a capital grant and consolidated management the ongoing operation and maintenance is not affordable

Acknowledgements

- UC Davis Dr. Jeannie Darby
- Corona Vivian Jensen, Craig Gorman, Chad Seidel
- Rio Bravo Greely Unified School
- Lindsay Strathmore Irrigation District
- Woodville Public Utilities District
- DDW Eugene Leung, Tricia Wathen, Adam Forbes
- DWR Steve Giambrone, Mally Vue





